# ÂERO

#### **Using Your Setup Instructions**

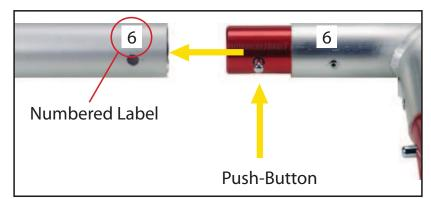
The Aero Overhead Sign Setup Instructions are created specifically for your configuration. They include an exploded view of the frame which is sequentially numbered. We encourage you to study the instructions before attempting to assemble your exhibit.

Connections are kept very simple: no tools. Everything assembles with push-button connectors and pre-connected horizontal sections.


#### **Cleaning and Packing Your Display**

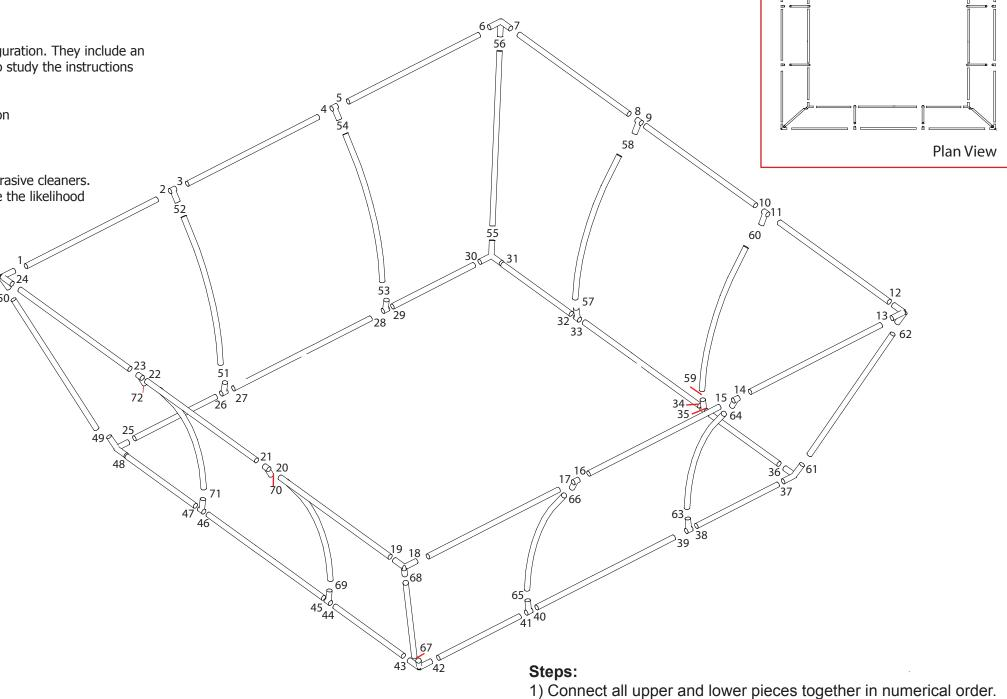
1) Use care when cleaning aluminum extrusion or acrylic inserts. Use only non-abrasive cleaners.

2) Retain all packing material. It will make re-packing much easier and will reduce the likelihood of shipping damage.



Connections are made by holding the button down and sliding the red tube into opposing tube until the connection is made. To disassemble push button and pull or twist extrusions apart.





### NOTE:

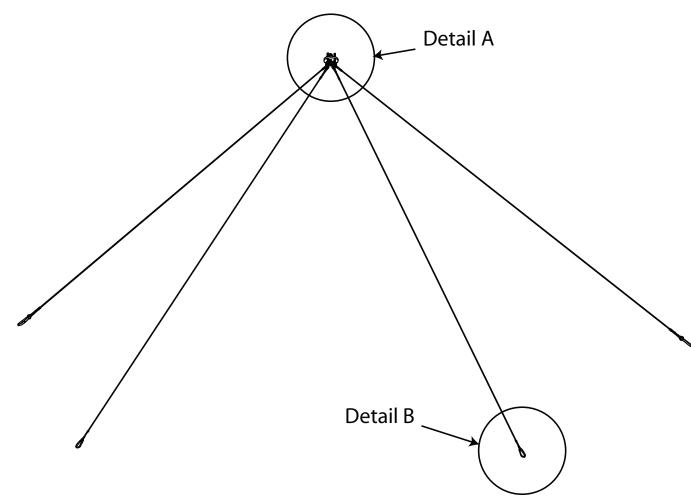
PDF copies of your Setup Instructions are available @ classicexhibits.com See the search tool on the lower left hand corner of the Home page. Enter the 5 digit Order #. Search for Setup Instructions

search

2) Connect lower section and upper section together using the 4 Straight Vertical supports and 4 Curved Vertical supports.

866.652.2100

866.652.2100



## **Harness Strength Calculation**

Hanging sign weight is calculated based on weight of the structure and the weight of the fabric:

- The weight of the structure material is 0.29 lbs per linear feet
  The weight of the fabric is 0.04 lbs per sq. feet

Based on information above, one string of the harness at a standard 45 degree sling angle will accommodate 163 sq. feet surface measured sign. The vertical string will hold 233 sq. feet surface measured sign.

NOTE: If motor used for rotation, see motor specification.

## Construction consists of the following materials:

- 1. 302/304 (1/8") Stainless Steel Cable (Rated at 1760 lbs break strength)
- 2. Plated Spring-loaded Interlocking Snaps (Rated at 280 lbs working load)
- 3. Nicoperss Oval Sleeves (Holding strength rated at 900 lbs)
- 4. 0.25" x 4" Diameter T6061 Aluminum Plate
- 5. Eye Bolts (Rated 900 lbs on vertical lift and 450 lbs on 45 degree lift)

